

Harlequin is the world leader in advanced technology floors for dance, performing arts, entertainment and display

Harlequin's reputation is founded on the manufacture and supply of a range of hard-wearing and long-lasting portable and permanent sprung and vinyl floors preferred by dancers and performers at the world's leading venues, from the Royal Opera House, Paris Opera Ballet to the Sydney Opera House.

Forty years after its creation, Harlequin remains the global leader in its field with offices in Europe, The Americas and Asia Pacific.

Theatre

Theatre professionals demand hard-wearing stages able to withstand the fit-ups, get-ups and rigging required for every performance. Harlequin work with architects and stage consultants to design, build and install bespoke stage systems.

The Met ropolitan Opera

THE KENNEDY CENTER























Overview

The Royal & Derngate Theatre is a multi-purpose space which can be configured for a variety of performances. Harlequin's stage refurbishment project was the first restoration undertaken since 2005 when the theatre was first re-developed.

I would like to pass on our gratitude for the work that Harlequin have done on the project. The team's tireless commitment, sheer graft and willingness to work with us is greatly appreciated.

David Reeve Technical Manager

Project highlights

Name:	Royal & Derngate Theatre
Location:	Northampton
Project Type:	Theatre stage refurbishment
Building Type:	Theatre auditorium
Product Type:	Harlequin Stage System / Harlequin Standfast
Product Timescale:	3 weeks



Royal & Derngate Theatre

The requirement:

Complete stage refurbishment and new stage surface.

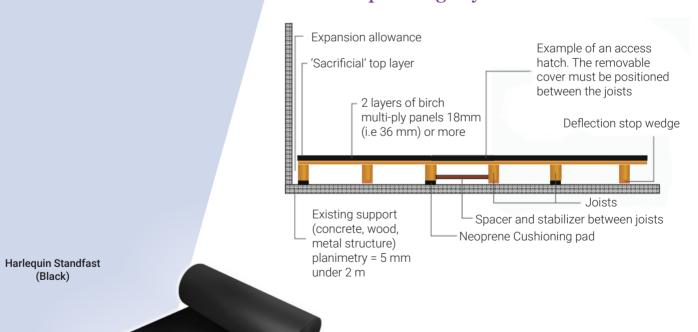
The solution

Homogeneous PVC with a slip-resistant performance surface

A comprehensive multi-layered Harlequin Stage System. Harlequin fitted new battens to strengthen the stage over which a further double-layer of wood ply was installed. The stage surface was finished was a black Harlequin Standfast vinyl performance floor.

The complete refurbishment project covered the entire stage area incorporating wings, lifts, orchestra pit and retractable removable seating.

Cross section of the Harlequin Stage System





There was a very tight timescale on the project and considerable challenges to achieve a level finish suitable for the various stage configurations, incorporating lifts, rising balustrades, floor vents and the like. Harlequin was proactive in identifying solutions and the project was completed on time and achieved the stage strengthening objective with considerable improvement to the aesthetic appearance.

Hannah Bibbins Senior Project Manager Barbican

Project highlights

Name: Guildhall School of Music

& Drama

Location: Silk Street Theatre, Barbican

Centre, London

Project Type: Black Box theatre stage

refurbishment

Building Type: Higher education/Music College

Product Type: Harlequin Stage System

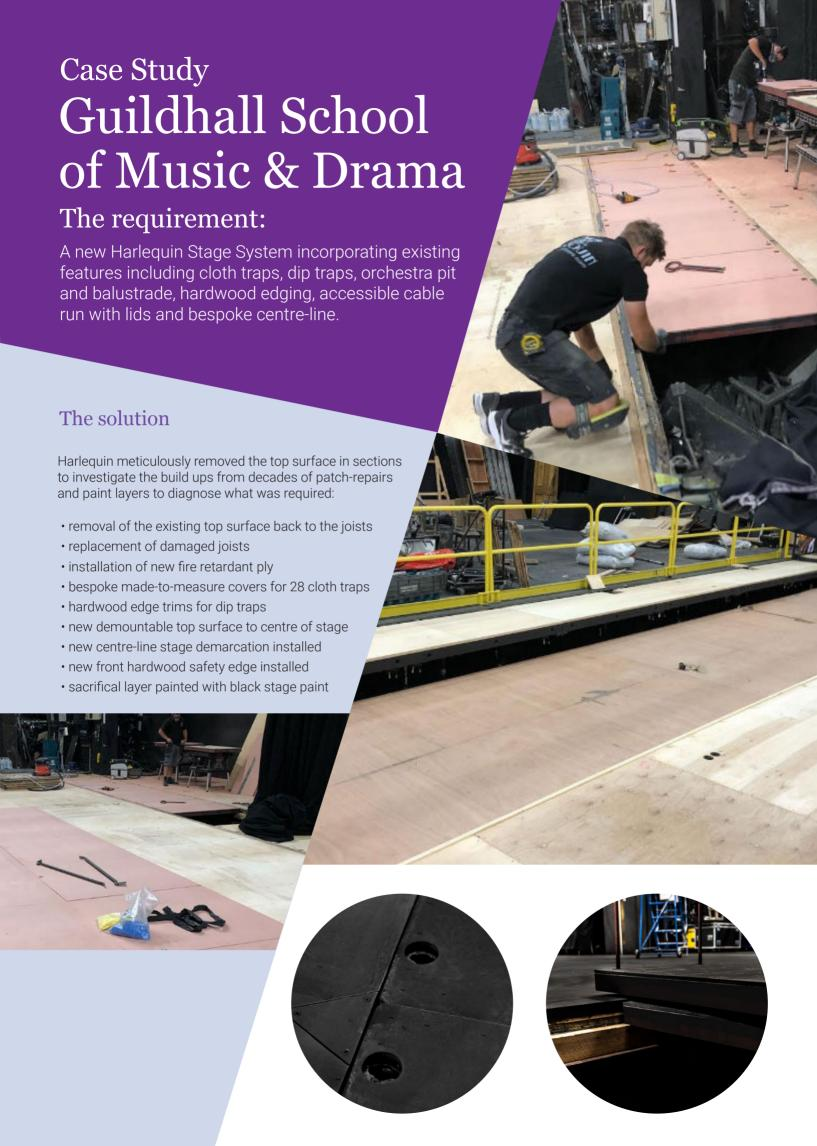
Product Timescale: 3 weeks

Overview

The stage for the Silk Street Theatre in the Barbican Centre London was first installed in 1986. Harlequin's refurbishment project included a demountable centre section; an orchestra lift which drops 30 feet and balustrade; new auditroium flooring and wings; a row of 28 original cloth traps to the back of the stage and dip traps to the sides.

Music & Drama







The University of the Arts London Saint Martins £200m Kings Cross campus accommodates 4,000 students and 1,000 staff. The three-storey building designed by award winning architects Stanton Williams contains four levels of multi-purpose workshops, specificalist studios and a public theatre.

Central Saint Martins College of Arts and Design is the leading centre for teaching and research in arts and design.

Project highlights

Name: Central Saint Martins

College of Arts and Design

Location: King's Cross Campus London

Project Type: Performance spaces - 1,656m²

Building Type: Higher education

Product Type: Harlequin Activity /

Harlequin Cascade

Architect: Stanton Williams

Contractor: Bam Construction Ltd / Overbury

Theatre consultant: Drama by Design



Case Study UAL Central Saint Martins

The requirement

Flexible performance spaces within Central Saint Martins College of Arts and Design new centre for the Performing Arts.

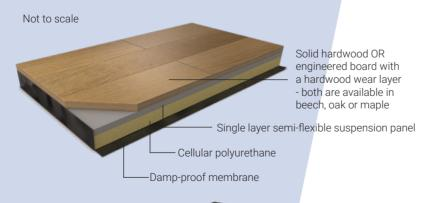
The solution

A **Harlequin Activity** sprung floor system was installed in four state-of-the-art performance spaces at the King's Cross campus.

The bespoke floor in the 348 seat Platform Theatre was customised to accommodate an orchestra pit and to include a section of floor which could be manually lowered and reaised when required.

The project included:

- 351m² **Harlequin Activity** sprung floor system installed with a Weitzer Parguet Oak top surface
- 110m² and 68m² **Harlequin Cascade** vinyl performance floor installed in two multi-purpose workspace spaces
- 68m² **Harlequin Activity** sprung floor finished with engineered maple for the Studio Theatre space
- Harlequin Activity sprung floor system was specified, supplied and installed for six additional rehearsal spaces





About Harlequin ActivityTM

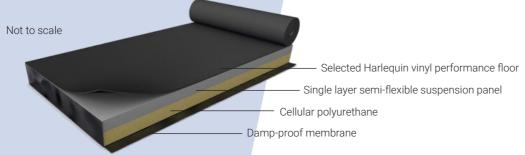
Harlequin Activity is a permanently installed sprung floor system, based on the well-established 'triple sandwich' construction originated by Harlequin over 30 years ago. It is a fully-floating system with no fixings to the subfloor and can be laid on any reasonably smooth and flat surface without prior preparation.

Harlequin Activity is shock-damped to avoid a 'trampoline' effect and to offer identical characteristics acros the whole floor. It is an 'industry standard' choice with many hundreds of installations worldwide, effectively reducing injuries to both teachers and performers.

Harlequin Activity is installed by our own high-skilled technical team and all work is fully guaranteed.

Different surface options include:

- A Harlequin vinyl performance floor, selected from our range
- Engineered board with a hardwood wear layer in beech or oak
- · Solid hardwood in a range of options





The right floor is something absolutely essential for theatre and even more so for dance as it ensures the quality of the performance

Didier Deschamps Director

Project highlights

Name: Chaillot National Dance

Theatre - Firmin Gémier

Dance Studio

Location: Paris, France

Project Type: Theatre studio

refurbishment

Building Type: Commercial

Product Type: Harlequin Stage System -

475 m²

Architect: Brossy & Associés (Paris)

The Chaillot National Dance Theatre is one of the largest theatres for contemporary dance in Paris. A major renovation of the building led by France's Ministry of Culture and Paris architect Vincent Brossy has transformed the Firmin Gémier Studio.

Dance Theatre

Overview

Benot André, secretary general, said to Télérama, of the state of the art modification: "It is ultra modular. The stands are retractable. 390 people can be seated. In addition, we have the Rolls Royce floors, with a double cushioning system. Depending on the impact of the dancer on the ground, a first cushioning softens the shock and if necessary a second takes over."





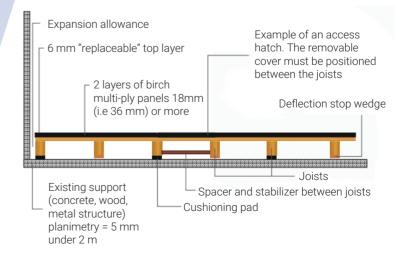
The solution

To meet all the criteria, Harlequin Floors supplied and installed the 475 m² bespoke Stage System comprising sprung floor panels and vinyl dance surface finish.

Whilst each stage is different and may require its own solution, Harlequin use established methods of construction and specially selected materials.

The stage construction itself may be assembled onto an existing concrete base, timber or steel beams, onto which joists are positioned with their centres matched to the requirements for loading and durability. Onto this is laid a durable exterior grade birch plywood topped with the surface selected to fit the needs of the venue. Harlequin work alongside architects and stage consultants to design, build and install stages which will satisfy this need for strength as well as being easy to maintain and flexible with the optional inclusion of dip traps, orchestra pit fillers and provision for trap doors and ballet wagons.

Cross section of the Harlequin Stage System sprung floor





We were looking for a performance floor that has shock-dampening qualities and is the right flexibility for dance but also robust enough because theatre is at the heart of our programming. Harlequin Stage System perfectly meets all these criteria. With impeccable service from Harlequin teams who were very attentive to our needs and respected the commitments made during site meetings and in record time!

Yves Giacalone Technical Director

Project highlights

Name: Théâtre National de Marseille La Criée

Location: Marseille, France

Project Type: Theatre stage

Building Type: Public commerical


Product Type: Harlequin Stage System

380 m²

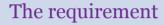
Théâtre National de Marseille La Criée

Overview

Site of the historic fish market in the old Port - Théâtre National de Marseille La Criée was founded in 1981. Behind the preserved facade, the theatre is venue to contemporary theatre and dance performances in two theatres.



Case Study Théâtre National de Marseille La Criée



New theatre stage system in Beech wood with removeable performance top surface.

The 380m² theatre stage system needed sound dampening properties, durability and a replaceable top surface for set scenery damage.

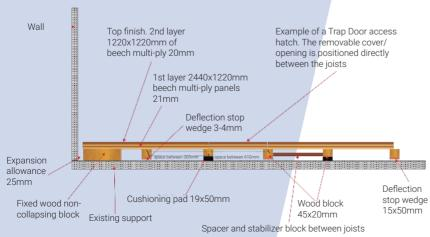
380m² project.

The solution

Harlequin Stage System™ bespoke stage sprung floor system and performance top surface was installed in the 380m² stage customised to accommodate specialist technical requirements.

About Harlequin Stage System

Theatre professionals know how important it is to have a stage that is hardwearing enough to withstand all the fit ups, get outs and rigging that needs to be completed for every show - that will happily accommodate trucks, flats and scissor lifts. Harlequin work alongside architects and stage consultants to design, build and install stages which will satisfy this need for strength as well as being easy to maintain and flexible with the optional inclusion of dip traps, orchestra pit fillers and provision for trap doors and ballet wagons.





Stage construction

Whilst each stage is different and may require its own solution, Harlequin use established methods of construction and specially selected materials.

The stage construction itself may be assembled onto an existing concrete base, timber or steel beams, onto which joists are positioned with their centres matched to the requirements for loading and durability.

Onto this is laid a durable exterior grade birch plywood topped with the surface selected to fit the needs of the venue.

For customers requiring the most traditional craftsmanship, Harlequin also construct floors madefrom prime quality, specially selected and long lasting Oregon Pine.

Stage refurbishment

When an existing stage floor finds itself in need of refurbishment, Harlequin offer a range of services including:

- sanding and repainting existing wooden floors
- replacement of a 'sacrificial' hardwood top layer
- rebuilding, repair or reconfiguration of stage



66 You are the best in the business and that's why everyone recommended you to me.

> **Ellen Frost Theatre Manager**

Project highlights

Name: **Shaw Theatre**

Pullman London St Location:

Pancras Hotel / Part of

ACCOR Group

Project Type: Theatre stage

refurbishment

Building Type: Commercial / Hotel

Harlequin Stage System/ **Product Type:**

dip traps/Vinyl surface

Harlequin Standfast

Originally built in 1971 and known as the Library Theatre, the Shaw was fully refurbished in 1998 and renamed after George Bernard Shaw (1865 - 1950) who lived in the Kings Cross area in his later life.

Overview

Now owned and operated within the Pullman St Pancras Hotel, the 446-seat theatre underwent an extensive refurbishment following its closure in 2018 due to a fire.

The theatre hosts a wide variety of productions and performances and has a long-standing partnership with the Urdang Academy.



Case Study Shaw Theatre

The requirement:

Fire damage meant the entire stage needed to be re-built.



Harlequin Floors supplied and installed the bespoke Stage System by removing the top two surfaces down to the stripwood layer and cut into the under-structure to build two rows of dip traps before laying the hardwearing Standfast vinyl surface finish.

Whilst each stage is different and may require its own solution, Harlequin use established methods of construction and specially selected materials.

The stage construction may be assembled onto an existing concrete base, timber or steel beams, onto which joists are positioned with their centres matched to the requirements for loading and durability. Onto this is laid a durable exterior grade birch plywood topped with the surface selected to fit the needs of the venue.

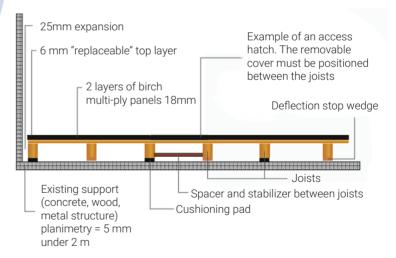
Harlequin work alongside architects and stage consultants to design, build and install stages including dip traps, orchestra pit fillers and provision for trap doors and ballet wagons as required.


Cross section of the Harlequin Stage System sprung floor

The

Shaw

Theatre





Homogeneous PVC
with a slip-resistant
performance surface

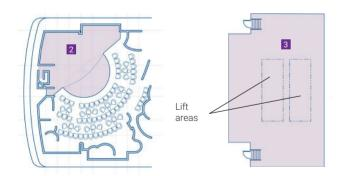


Harlequin Cascade vinyl flooring was installed to the plywood sub-floor of the main stage and cut to fit around Serapid tracks, traps and stage lifts.

A special screed was laid directly onto the metal deck immediately below the main stage and Harlequin Marine was installed onto the screeded area, including the surface of the stage lifts.

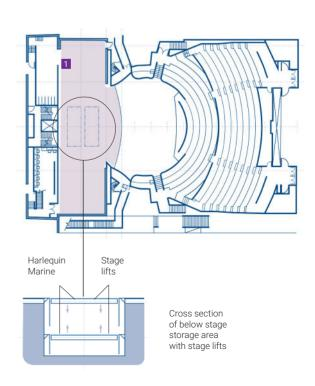
Harlequin Cascade was installed onto the plywood surface of the fixed stage area and revolve stage extension of the Explorer Lounge.

Initial fit-out/re-fits of Main Stage; Explorers Lounge & Deck 5 Scenery Store. Work usually carried out whilst in dry dock but sometimes whilst ship is in service.




Harlequin $\mathbf{Cascade}^{\mathsf{TM}}$ and Harlequin $\mathbf{Marine}^{\mathsf{TM}}$ vinyl floor Floor dimensions


- Main stage 30.10m x 10.85m max at curved end Total area: 256m²
- 2 Scenery Store 13.5m x 8.5m Total area: 109m²
- 3 Explorer Lounge Total area: 168m²








Contact Us



About Us



Who we work with

